



Save Money On Fuel





Quick guide to saving money and protecting yourself against fraud at the pump

By Eric McMurphy

Save Money On Fuel

Background on Eric McMurphy – President (GHAC)

- 35 years with Phillips 66 in various Marketing positions
- 4 years managing Phillips 66 Payments business in Bartlesville OK
 - Developed Phillips 66 Fuel Payment app and ran first transaction in 2017
 - Coordinated move from magstripe cards to EMV chip cards
 - Added additional vendor for internet network security (VSAT & Internet)
 - Managed gas station EPOS (Electronic Point of Sale) vendors
 - Have a passion for saving money while purchasing securely
- Currently managing Phillips 66 Aviation business in the U.S.





Protecting yourself against fraud at the pump is a key strategy to keeping the wheels turning on the road






Using a credit card at the pump can be risky business. Even with the invention of EMV (chip cards), fraudsters can steal your card information because the card has a Mag Stripe.



Protecting yourself against fraud at the pump is a key strategy to keeping the wheels turning on the road







Skimmer

Skimmer



Use the 'Yanking Method".

Skimmers can also be present inside the store, so be aware.



Protecting yourself against fraud at the pump is a key strategy to keeping the wheels turning on the road



Smartphones

- Have encrypted apps
- Payment apps use tokens
- "Wallets" hold payment information in secure vaults and not on smartphones
- Most apps use two factor authentication or Biometrics
- Best to utilize password for entry on smartphone



Smartphones are the most secure way to pay anywhere!



Safe purchasing tips at the pump

- If you must use a credit card, use the NFC function
- If there is no NFC function, "yank the card reader", pay inside if not sure
- The <u>best way to pay</u> is with your SMARTPHONE
- Safety at the pump reminders
 - Be aware of your surroundings
 - Never help others asking to use your credit card and pay you back
 - Avoid fueling at night or in sketchy areas
 - Never get back in the vehicle while fuel is pumping
 - Strength in numbers
 - Safety First Always









Saving Money at the Pump

There are many ways of saving money with SMARTPHONES and Loyalty Programs













Smartphone Tiered saving

based on gas & store purchases

Pump savings roll back

Savings 5cpg to 50cpg

Self election Cellular Smartphone

Tiered saving based on purchases

Pump savings rollback

Savings 5cpg to 10cpg

Grocery loyalty

Cellular

Smartphone

Savings fixed each time

Savings change each quarter

Bonus holiday

Pump savings rollback

Savings 5cpg to 25cpg

Cellular

Smartphone

Savings fixed each time

Pump savings rollback

Savings of 10cpg Cellular PinPad at pump

Sign up for savings through pump

Text signup

Enter phone number for savings

Savings based on usage

Ocpg to 25cpg

Smartphone

Tiered saving based on gas & store purchases

Savings discount after sale in \$ amounts

Self election Cellular



Savings are capped per gallon per purchase by app

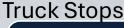


Saving Money at the Pump

There are many ways of saving money with SMARTPHONES and Loyalty Programs













Smartphone
Save on fuel and in-store items

Pump savings roll back

Savings of 25cpg each time

Uses QR Scan on pump to activate

Smartphone

Pump savings rollback

Savings each time of 10cpg on gas to 15cpg on diesel

Uses UPC scan from App at the pump Smartphone

Pump savings rollback

Savings range from 3cpg to 5cpg

More savings given with a Road Ranger debit card Smartphone

"My Rewards
Plus"

Earn Points

Pump savings rollback

Savings range depending on frequency of purchases Smartphone

"UltraONE" Earn Points

UltraCREDIT on purchases over 60 gallons

Savings range depending on frequency of purchases





Savings are capped per gallon per purchase by app

Saving Money at the Pump

There are many ways of saving money with SMARTPHONES and Loyalty Programs

3rd Party Apps & Cards







Smartphone

Download app

Add card to wallet

See pricing of eligible locations

Go inside for savings unless issued a card

Saving range from 15cpg to 50cpg

Diesel only

Smartphone

Fill out online application

Download app, receive card, see locations

Pump savings rollback

Savings average from 40cpg to 50cpg

Savings depend on location

Diesel only

Smartphone

Apply for a card

App shows locations & pricing

Pump savings rollback

Savings range from 10cpg to \$1cpg

Savings depend on location

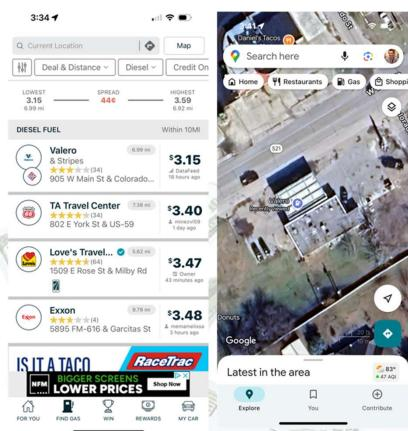
Diesel only



Savings are capped per gallon per purchase by app



Purchasing Decision Example



- I'm at Region 9 and I need diesel
 - Utilize the Gas Buddy app to see all local prices
 - Apply my knowledge of savings to each alternative
 - I can save 10cpg at Valero, but the site looks a bit tight on Google Maps
 - I can save 15cpg at Loves and I know I can get in there.
 - Going to the Love's Truck Stop, use my app, scan the bar code at the pump, use NFC
 - Enjoy my savings!





Tips & Tricks

- Try out a few apps first and "get the hang of it"
 - All apps work a bit differently, don't be afraid to use them
 - Putting credit card information into an app does not mean your data is stored on your phone
 - Test your app at the station before your next trip
 - Enjoy your savings!
- Plan ahead
 - Look for locations on your trip using your app location finders
 - Use you fuel app, RV planning tools like RV life, Gas Buddy or your RV Garmin
 - Use Google Maps to see the aerial view of the location (can you fit?)
- The <u>best way to pay</u> is with your SMARTPHONE!
 - Use credit cards only when you must and use NFC before a chip card reader. DO NOT USE a pump with a mag stripe reader only (non EMV) -(pay inside)
- Be safe and aware of your surroundings when fueling





Q&A

Eric McMurphy
President – Greater Houston Airstream Club

Email: mcmurp01@hotmail.com

832-247-9480



